

Level Surface Mount Post Installation Guide

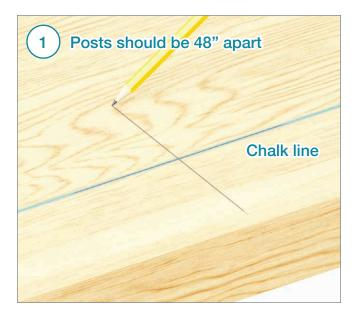


## **Before You Begin**

Ensure your mounting surface has sufficient backing. Viewrail reccomends a minimum of 4 inches.

## Items You'll Need

Power Drill Post Level Post Shims





















## Congratulations! Your Install is Done

We'd love to see your work! Snap a few pics with your phone and send them to pictures@Viewrail.com. Thanks for choosing Viewrail. Enjoy your new installation!