

Angled Surface Mount Post Installation Guide

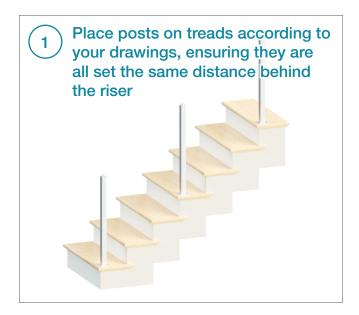


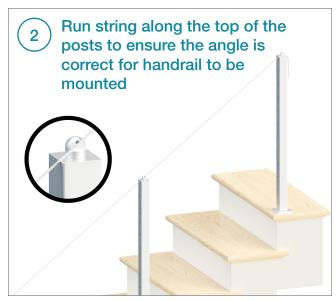
Before You Begin

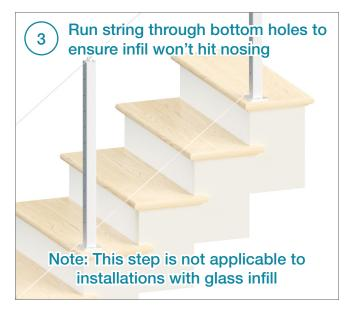
Ensure your mounting surface has sufficient backing. Viewrail reccomends a minimum of 4 inches.

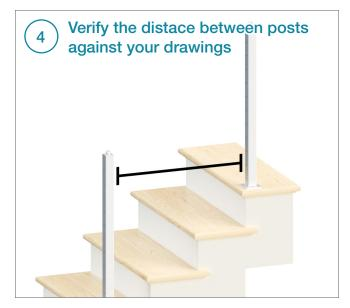
Items You'll Need

Power Drill Post Level Post Shims String
























Congratulations! Your Install is Done

We'd love to see your work! Snap a few pics with your phone and send them to pictures@Viewrail.com. Thanks for choosing Viewrail. Enjoy your new installation!

Version 1.0 — 8-2019 viewrail.com